



#### LARGE (36") BASE CABINET Model Number # GA-01

#### Heavy Duty, 2 Door, Single Shelf Storage Tower

PLEASE DO NOT TAKE THIS PRODUCT BACK TO THE STORE! Most likely, stores do not stock spare parts and cannot help. In the event that parts are missing.

PLEASE CALL: 800-344-7005

## **ASSEMBLY INSTRUCTIONS**

Bladez Corp. | Ultimate Garage - 20155 Ellipse - Foothill Ranch, CA 92610 949.206.8155 (V) - 949.206.0013 (F)

# PARTS LIST UITI MATE

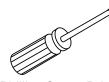


**BASE CABINET MODEL #GA-01** 

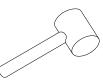
Using the Parts List below, check to make sure all parts are included. Instructions will reference Part Letters found in this list. In the event that parts are missing or damaged.

PLEASE CALL: 800-344-7005

**TOOLS NEEDED** FOR ASSEMBLY







GARAGE

Phillips Screw Driver

Flat Screw Driver

Rubber Mallet

#	DESCRIPTION	QTY	IMAGE	#	DESCRIPTION	QTY	IMAGE
а	Side Panel (RIGHT)	1		е	Top Work Surface	1	
b	Side Panel (Left)	1		f	Door (RIGHT)	1	-
С	Bottom Panel	1		g	Door (LEFT)	1	
d	Back Panel	1		h	Shelf	1	

#### BASE CABINET MODEL #GA-01

Using the Parts List below, check to make sure all parts are included. Instructions will reference Part Letters found in this list. In the event that parts are missing or damaged.

PARTS LIST Ulti MATE

PLEASE CALL: 800-344-7005

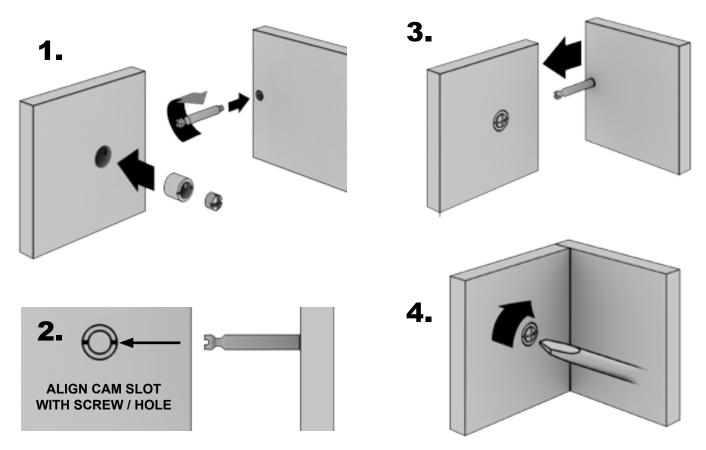
#	DESCRIPTION	QTY	IMAGE	#	DESCRIPTION	QTY	IMAGE
аа	Screw (4.5 x 42mm)	4	\$ CODDODDDD	99	Screw (M5 x 25mm)	4	+
bb	Wooden Dowel	4		hh	Hinge	4	
СС	Cam	4		ii	Screw (3.5 x 12mm)	24	Dessesse
dd	Metal Dowel	4		jj	Shelf Pin	4	
ee	Foot	4		kk	Spring Washer	4	$\mathbf{O}$
				II	Corner Support	4	
ff	Pull	2		mm	Screw	4	Domm
				nn	Touch-up Paint	1	

PAGE 3

GARAGE

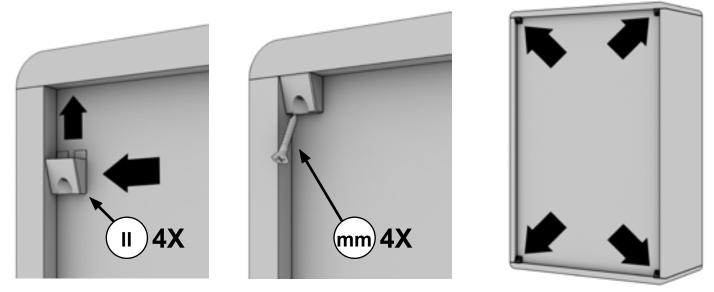
## **BEFORE YOU BEGIN**

CAM STYLE FASTENERS ARE USED THROUGHOUT THE ASSEMBLY OF THIS CABINET. ASSEMBLE ALL CAMS AS SHOWN BELOW.

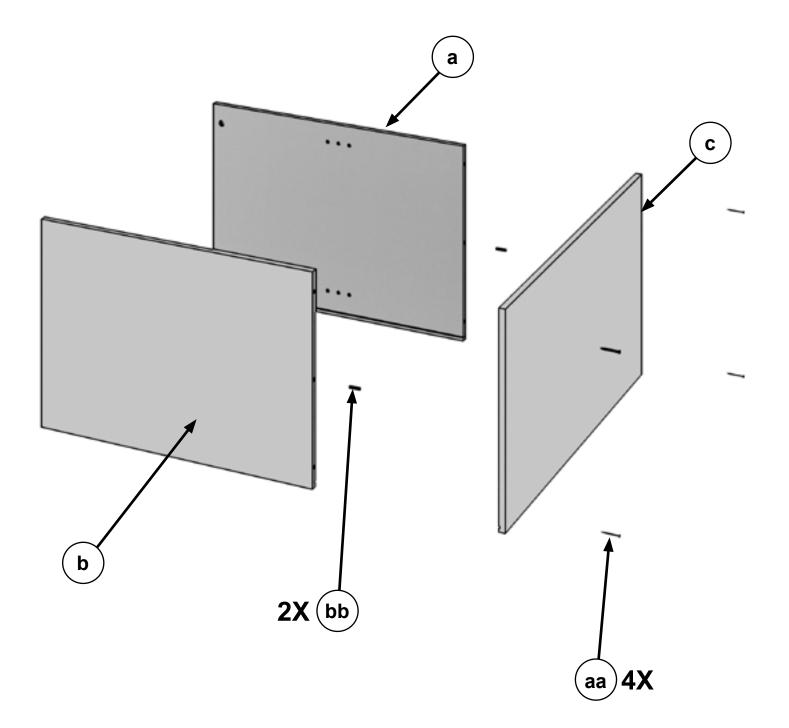


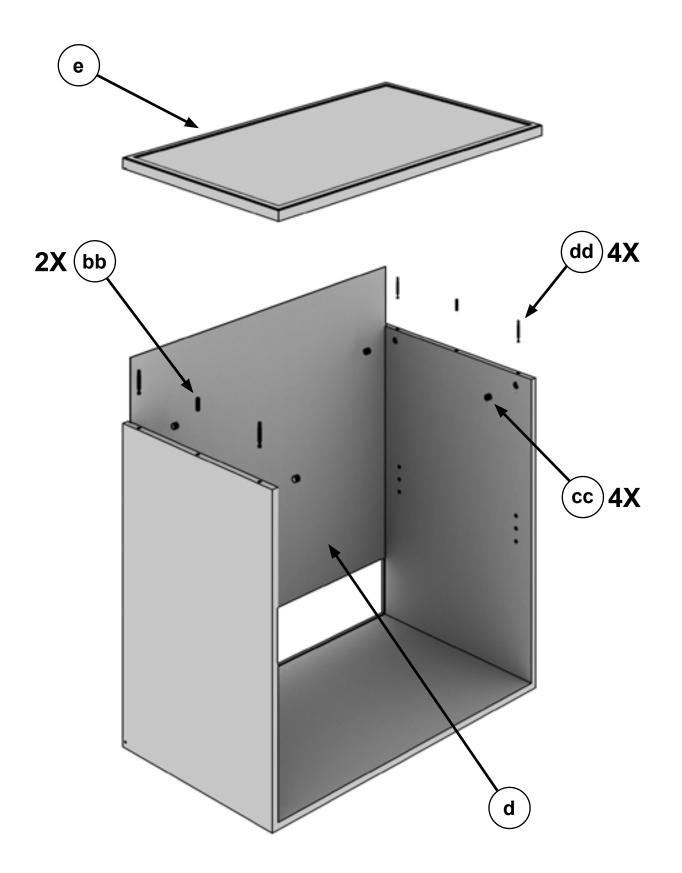
## WHEN YOU FINISH

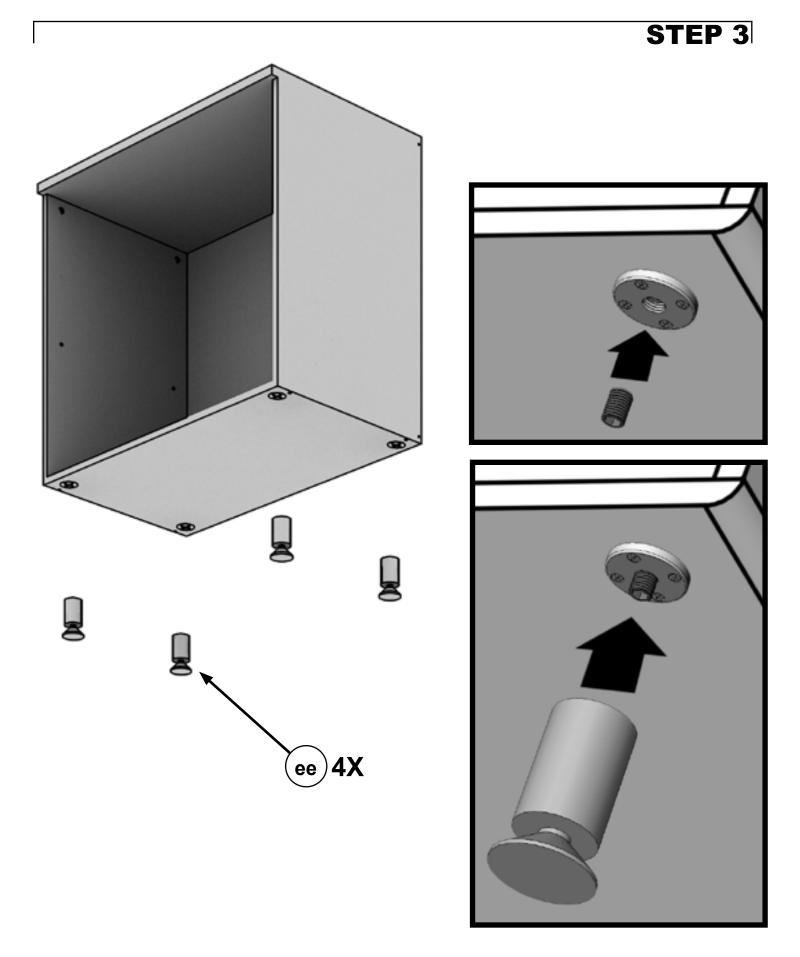
ADDING CORNER SUPPORTS TO THE BACK WILL GREATLY INCREASE THE STRENGTH OF YOUR CABINET.



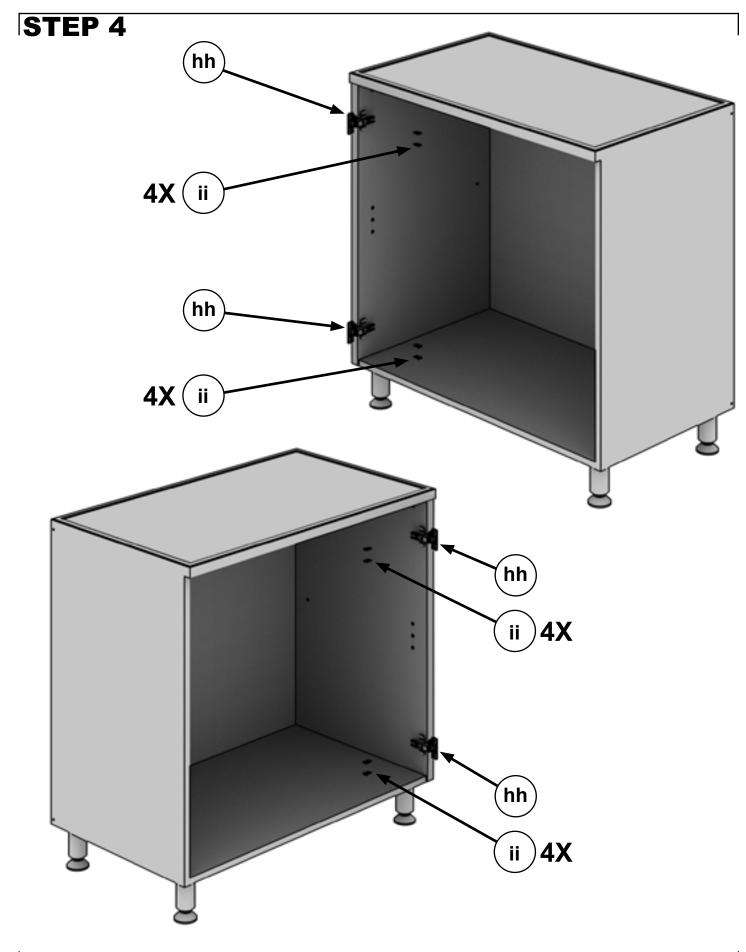
PAGE 4







PAGE 7



PAGE 8

